







### Fitting Guide for AirFit P10



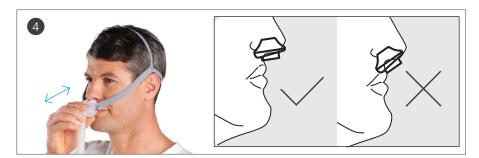
 Hold the pillows at your nose, ensuring that the pillow size indicator is on the bottom and you can see the left (L) and right (R) orientation indicators.



- Stretch the lower strap around the back of your head.
- The top strap should sit comfortably on top of your head.



• Pull the headgear over your head by holding the lower strap.



- Move the mask away from your face, and then place it back again.
- Ensure the nasal pillows fit securely into your nostrils with both pillows positioned upright.



- Finally, connect the end of the mask's tube into your device's air tubing.
- Turn on your device your mask is now ready to use.



• If adjustment is needed, simply spread the upper and lower straps apart to loosen, or draw them closer together to tighten.

Note: For complete user instructions, refer to the AirFit P10 User Guide.



ResMed Corp San Diego, CA, USA +1 858 836 5000 or 1 800 424 0737 (toll free). ResMed Ltd Bella Vista, NSW, Australia +61 (2) 8884 1000 or 1 800 658 189 (toll free). See ResMed.com for other ResMed locations worldwide. AirFit, QuickFit and QuietAir are trademarks of ResMed Ltd. Swift is a trademark of ResMed Ltd and is registered in the U.S. Patent and Trademark Office. ©2013 ResMed. Specifications may change without notice. 1016801/3 2013-12

# A quieter mask to fit your sleep.

The AirFit™ P10 nasal pillows mask is part of ResMed's new AirFit series—the right fit for you. This is our quietest mask yet, offering the reliability and performance of the Swift™ FX in a design that's approximately 50% lighter and 50% quieter.¹ A study also found that patients using the AirFit P10 slept more than 40 minutes longer per night.²

#### Quieter

QuietAir™ woven-mesh vent technology makes this ResMed's quietest mask yet, promoting patient acceptance.

#### Lighter

50% lighter than our most popular nasal pillows mask, offering patients the comfort of a better night's sleep.

### Easier to Use

Key-clip nasal pillows feature colorcoded sizing and left/right orientation for fast and easy fitting.

inck-it and QuietAir are trademarks of HesMed Ltd. Swift is a trademark of HesMed Ltd and is registered in the U.S. Patent and Trademark Office. ©/2013 HesMed. Specifications may change without notice. 1016801/3/2013-12

ResMed.com ResMed.com

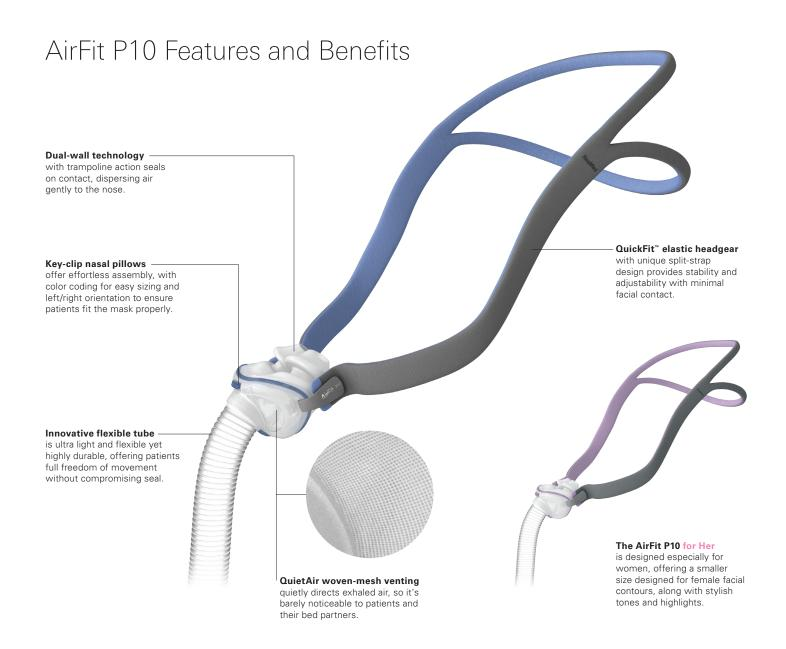
<sup>\*</sup>Declared dual numbered noise emission values (with uncertainty 3dBA) in accordance with ISO 487

Besided Testing Ref:D000-0201; elB0798-206. 2 ResMed Clinical Study comparing AirFit P10 to Swift FX Ref:D629-117. ResMed objective data (pressure, leak, usage, AHI).

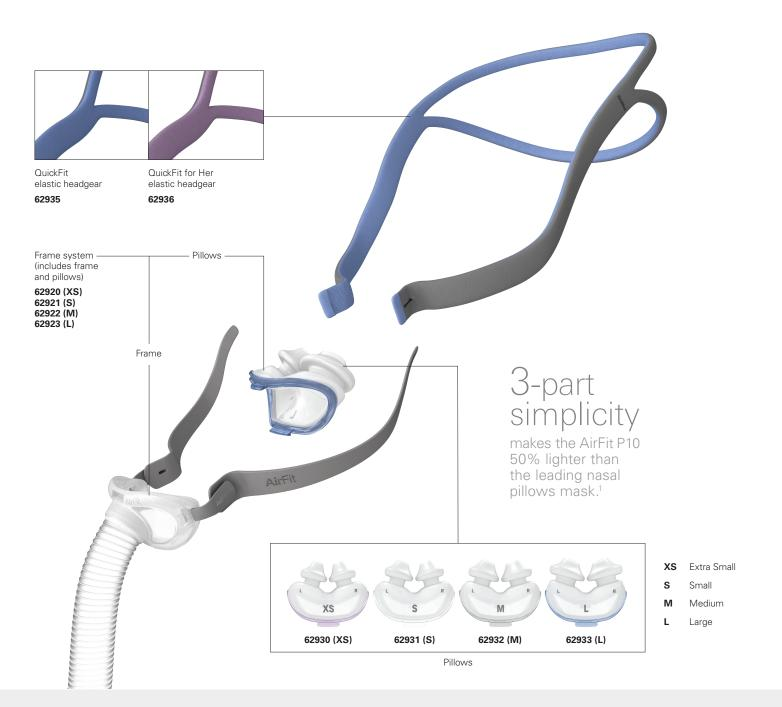
## More than 40 minutes of extra sleep, every night

In a recent clinical study, we found that patients slept more than 40 minutes longer per night when using the ResMed AirFit P10.2 That's almost five hours per week of additional sleep, helping ensure your patients will stay compliant with their sleep therapy.





## AirFit P10 Components



#### **Product Codes**

AirFit P10 - complete system*	62900
AirFit P10 for Her - complete system*	62910

<sup>\*</sup> S, M and L pillows come packaged with the mask.

Note: For details, refer to the AirFit P10 User Guide



\*Combined responses of those expressing a preference in an independent patient survey in the USA, UK, Germany, France &

Australia, from September 2012, Visit www.resmed.com/maskbran

<sup>\*\*</sup> XS, S and M pillows come packaged with the mask.